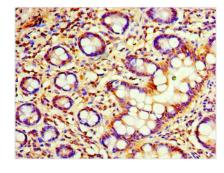




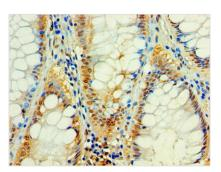


C4orf3 Antibody

Product Code	CSB-PA823892HA01HU
Storage	Upon receipt, store at -20°C or -80°C. Avoid repeated freeze.
Uniprot No.	Q8WVX3
Immunogen	Recombinant Human Uncharacterized protein C4orf3 protein (1-44AA)
Raised In	Rabbit
Species Reactivity	Human
Tested Applications	ELISA, IHC, IF; Recommended dilution: IHC:1:20-1:200, IF:1:50-1:200
Form	Liquid
Conjugate	Non-conjugated
Storage Buffer	Preservative: 0.03% Proclin 300 Constituents: 50% Glycerol, 0.01M PBS, PH 7.4
Purification Method	>95%, Protein G purified
Isotype	IgG
Clonality	Polyclonal
Alias	Uncharacterized protein C4orf3 (Hepatitis C virus F protein-transactivated protein 1) (HCV F-transactivated protein 1), C4orf3
Immunogen Species	Homo sapiens (Human)
Research Area	Cell Biology
Target Names	C4orf3
Image	Immunohistochemistry of paraffin-embedded



Immunohistochemistry of paraffin-embedded human small intestine tissue using CSB-PA823892HA01HU at dilution of 1:100



Immunohistochemistry of paraffin-embedded human colon cancer using CSB-PA823892HA01HU at dilution of 1:100



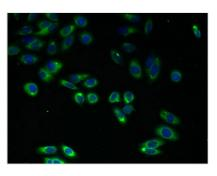
CUSABIO TECHNOLOGY LLC











Immunofluorescent analysis of HepG2 cells using CSB-PA823892HA01HU at dilution of 1:100 and Alexa Fluor 488-congugated AffiniPure Goat Anti-Rabbit IgG(H+L)