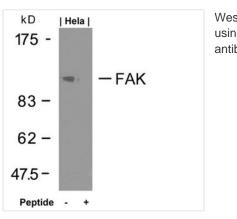


🕜 Tel: +1-301-363-4651 🛛 🖂 Email: cusabio@cusabio.com 📀 Website: www.cusabio.com 🌘

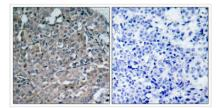
## PTK2 (Ab-925) Antibody

Product Code	CSB-PA995146
Storage	Upon receipt, store at -20°C or -80°C. Avoid repeated freeze.
Uniprot No.	Q05397
Immunogen	Peptide sequence around aa.923~927 (K-V-Y-E-N) derived from Human FAK.
Raised In	Rabbit
Species Reactivity	Human,Mouse,Rat
Specificity	The antibody detects endogenous level of total FAK protein.
<b>Tested Applications</b>	ELISA,WB,IHC,IF;WB:1:500-1:1000,IHC:1:50-1:200,IF:1:100-1:200
Form	Supplied at 1.0mg/mL in phosphate buffered saline (without Mg2+ and Ca2+), pH 7.4, 150mM NaCl, 0.02% sodium azide and 50% glycerol.
Purification Method	Antibodies were produced by immunizing rabbits with synthetic peptide and KLH conjugates. Antibodies were purified by affinity-chromatography using epitope-specific peptide.
Clonality	Polyclonal
Alias	FADK 1; FAK1; PTK2
Product Type	Polyclonal Antibody
Immunogen Species	Homo sapiens (Human)
Target Names	PTK2

Image



Western blot analysis of extracts from Hela cells using FAK(Ab-925) Antibody and the same antibody preincubated with blocking peptide.



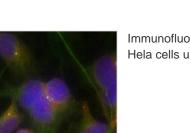
Immunohistochemical analysis of paraffinembedded human breast carcinoma tissue using FAK(Ab-925) Antibody(left) or the same antibody preincubated with blocking peptide(right).

1



## **CUSABIO TECHNOLOGY LLC**

🕜 Tel: +1-301-363-4651 🛛 🖂 Email: cusabio@cusabio.com 🥥 Website: www.cusabio.com 🧉



Immunofluorescence staining of methanol-fixed Hela cells using FAK(Ab-925) Antibody.