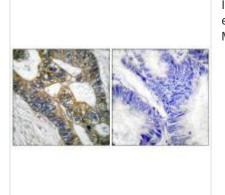


🕧 Tel: +1-301-363-4651 🛛 🖾 Email: cusabio@cusabio.com 🥃 Website: www.cusabio.com 🍙

## MMP7 Antibody

Product Code	CSB-PA256113
Storage	Upon receipt, store at -20°C or -80°C. Avoid repeated freeze.
Uniprot No.	P09237
Immunogen	Synthesized peptide derived from Human MMP-7.
Raised In	Rabbit
Species Reactivity	Human,Mouse,Rat
Specificity	The antibody detects endogenous levels of total MMP-7 protein.
Tested Applications	ELISA,WB,IHC;WB:1:500-1:3000,IHC:1:50-1:100
Form	Rabbit IgG in phosphate buffered saline (without Mg2+ and Ca2+), pH 7.4, 150mM NaCl, 0.02% sodium azide and 50% glycerol.
Purification Method	The antibody was affinity-purified from rabbit antiserum by affinity- chromatography using epitope-specific immunogen.
Clonality	Polyclonal
Alias	PUMP1; PUTATIVE METALLOPROTEINASE I; matrix metalloproteinase 7 (matrilysin; uterine);
Product Type	Polyclonal Antibody
Immunogen Species	Homo sapiens (Human)
Target Names	MMP7
Image	Immunchistochomical analysis of paraffin



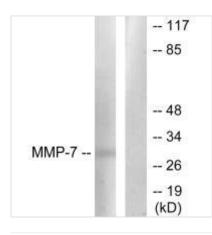
Immunohistochemical analysis of paraffinembedded human colon carcinoma tissue using MMP-7 antibody.

1

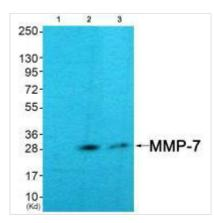
## **CUSABIO TECHNOLOGY LLC**



🕧 Tel: +1-301-363-4651 🛛 🖂 Email: cusabio@cusabio.com 📀 Website: www.cusabio.com 🍵



Western blot analysis of extracts from COS7 cells, using MMP-7 antibody.



Western blot analysis of extracts from COS7 cells (Lane 2) and HuvEc cells (Lane 3), using MMP-7 antiobdy. The lane on the left is treated with systhesized peptide.