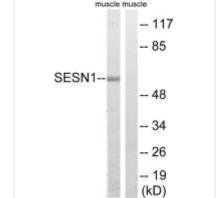






## SESN1 Antibody


<b>Product Code</b>	CSB-PA195927
Storage	Upon receipt, store at -20°C or -80°C. Avoid repeated freeze.
Uniprot No.	Q9Y6P5
Immunogen	Synthesized peptide derived from internal of Human SESN1.
Raised In	Rabbit
<b>Species Reactivity</b>	Human
Specificity	The antibody detects endogenous levels of total SESN1 protein.
<b>Tested Applications</b>	ELISA,WB,IHC;WB:1:500-1:3000,IHC:1:50-1:100
Form	Rabbit IgG in phosphate buffered saline (without Mg2+ and Ca2+), pH 7.4, 150mM NaCl, 0.02% sodium azide and 50% glycerol.
Purification Method	The antibody was affinity-purified from rabbit antiserum by affinity-chromatography using epitope-specific immunogen.
Clonality	Polyclonal
Alias	Sestrin-1; p53-regulated protein PA26; SESN1;
Product Type	Polyclonal Antibody
Immunogen Species	Homo sapiens (Human)
Target Names	SESN1
Image	muscle muscle  Western blot analysis of sytracts from rat muscle




Western blot analysis of extracts from rat muscle cells, using SESN1 antibody.



## **CUSABIO TECHNOLOGY LLC**







Immunohistochemistry analysis of paraffinembedded human breast carcinoma tissue, using SESN1 antibody.