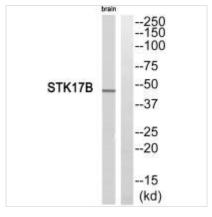




STK17B Antibody

Product Code	CSB-PA574347
Storage	Upon receipt, store at -20°C or -80°C. Avoid repeated freeze.
Uniprot No.	O94768
Immunogen	Synthesized peptide derived from internal of Human STK17B.
Raised In	Rabbit
Species Reactivity	Human
Specificity	The antibody detects endogenous levels of total STK17B protein.
Tested Applications	ELISA,WB,IHC;WB:1:500-1:3000,IHC:1:50-1:100
Form	Rabbit IgG in phosphate buffered saline (without Mg2+ and Ca2+), pH 7.4, 150mM NaCl, 0.02% sodium azide and 50% glycerol.
Purification Method	The antibody was affinity-purified from rabbit antiserum by affinity-chromatography using epitope-specific immunogen.
Clonality	Polyclonal
Alias	DAP kinase-related apoptosis-inducing protein kinase 2; DAP kinase-related apoptotic kinase 2; Death-associated protein kinase-related apoptosis inducing protein kinase; kinase DRAK2; Serine/threonine kinase 17B
Product Type	Polyclonal Antibody
Immunogen Species	Homo sapiens (Human)
Target Names	STK17B
Image	brain Western blot analysis of extracts from mouse




Western blot analysis of extracts from mouse brain cells, using STK17B antibody.




CUSABIO TECHNOLOGY LLC









Immunohistochemistry analysis of paraffinembedded human tonsil tissue, using STK17B antibody.