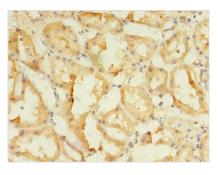


🕜 Tel: +1-301-363-4651 🛛 🗵 Email: cusabio@cusabio.com 📀 Website: www.cusabio.com 🍙

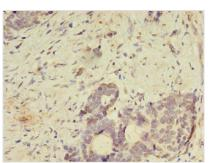
SPIRE2 Antibody

| Product Code | CSB-PA855490LA01HU |
|---------------------|--|
| Storage | Upon receipt, store at -20°C or -80°C. Avoid repeated freeze. |
| Uniprot No. | Q8WWL2 |
| Immunogen | Recombinant Human Protein spire homolog 2 protein (79-388AA) |
| Raised In | Rabbit |
| Species Reactivity | Human |
| Tested Applications | ELISA, IHC, IF; Recommended dilution: IHC:1:20-1:200, IF:1:50-1:200 |
| Form | Liquid |
| Conjugate | Non-conjugated |
| Storage Buffer | Preservative: 0.03% Proclin 300 Constituents: 50% Glycerol, 0.01M PBS, PH 7.4 |
| Purification Method | >95%, Protein G purified |
| Isotype | lgG |
| Clonality | Polyclonal |
| Alias | Protein spire homolog 2 (Spir-2), SPIRE2, KIAA1832 SPIR2 |
| Immunogen Species | Homo sapiens (Human) |
| Research Area | Signal Transduction |
| Target Names | SPIRE2 |
| Imaga | |

Image



Immunohistochemistry of paraffin-embedded human kidney tissue using CSB-PA855490LA01HU at dilution of 1:100



Immunohistochemistry of paraffin-embedded human gastric cancer using CSB-PA855490LA01HU at dilution of 1:100

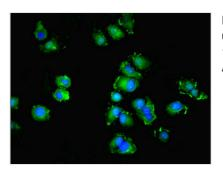
1



CUSABIO TECHNOLOGY LLC

🕜 Tel: +1-301-363-4651 🛛 🖂 Email: cusabio@cusabio.com 🙆 Website: www.cusabio.com 🧉





Immunofluorescent analysis of MCF-7 cells using CSB-PA855490LA01HU at dilution of 1:100 and Alexa Fluor 488-congugated AffiniPure Goat Anti-Rabbit IgG(H+L)