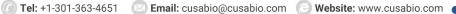


**Image** 






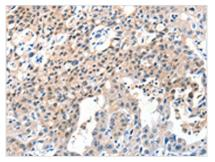


## **CASP7** Antibody

<b>Product Code</b>	CSB-PA759135
Storage	Upon receipt, store at -20°C or -80°C. Avoid repeated freeze.
Uniprot No.	P55210
Immunogen	Fusion protein of Human CASP7
Raised In	Rabbit
Species Reactivity	Human,Mouse
<b>Tested Applications</b>	ELISA,IHC;ELISA:1:2000-1:5000,IHC:1:25-1:100
Form	Liquid
Conjugate	Non-conjugated
Storage Buffer	-20°C, pH7.4 PBS, 0.05% NaN3, 40% Glycerol
<b>Purification Method</b>	Antigen affinity purification
Isotype	IgG
Alias	caspase 7, apoptosis-related cysteine peptidase
Immunogen Species	Homo sapiens (Human)
Target Names	CASP7



The image on the left is immunohistochemistry of paraffin-embedded Human thyroid cancer tissue using CSB-PA759135(CASP7 Antibody) at dilution 1/25, on the right is treated with fusion protein. (Original magnification: ×200)



The image on the left is immunohistochemistry of paraffin-embedded Human lung cancer tissue using CSB-PA759135(CASP7 Antibody) at dilution 1/25, on the right is treated with fusion protein. (Original magnification: x200)