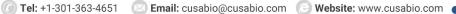


Image

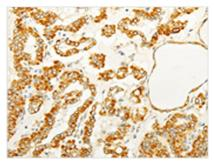




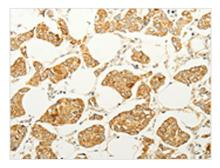


FOXR2 Antibody

	000 000 000
Product Code	CSB-PA215116
Storage	Upon receipt, store at -20°C or -80°C. Avoid repeated freeze.
Uniprot No.	Q6PJQ5
Immunogen	Fusion protein of Human FOXR2
Raised In	Rabbit
Species Reactivity	Human
Tested Applications	ELISA,IHC;ELISA:1:2000-1:5000,IHC:1:25-1:100
Form	Liquid
Conjugate	Non-conjugated
Storage Buffer	-20°C, pH7.4 PBS, 0.05% NaN3, 40% Glycerol
Purification Method	Antigen affinity purification
Isotype	IgG
Alias	forkhead box R2
Immunogen Species	Homo sapiens (Human)
Target Names	FOXR2



The image on the left is immunohistochemistry of paraffin-embedded Human thyroid cancer tissue using CSB-PA215116(FOXR2 Antibody) at dilution 1/25, on the right is treated with fusion protein. (Original magnification: ×200)



The image on the left is immunohistochemistry of paraffin-embedded Human breast cancer tissue using CSB-PA215116(FOXR2 Antibody) at dilution 1/25, on the right is treated with fusion protein. (Original magnification: x200)