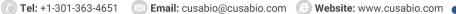


Image



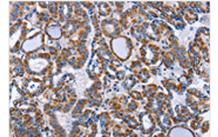




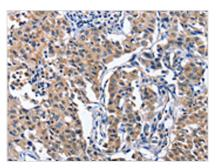


INTS10 Antibody

Product Code	CSB-PA964355
Storage	Upon receipt, store at -20°C or -80°C. Avoid repeated freeze.
Uniprot No.	Q9NVR2
Immunogen	Fusion protein of Human INTS10
Raised In	Rabbit
Species Reactivity	Human,Mouse
Tested Applications	ELISA,IHC;ELISA:1:1000-1:5000,IHC:1:50-1:200
Form	Liquid
Form Conjugate	Liquid Non-conjugated
	•
Conjugate	Non-conjugated
Conjugate Storage Buffer	Non-conjugated -20°C, pH7.4 PBS, 0.05% NaN3, 40% Glycerol
Conjugate Storage Buffer Purification Method	Non-conjugated -20°C, pH7.4 PBS, 0.05% NaN3, 40% Glycerol Antigen affinity purification
Conjugate Storage Buffer Purification Method Isotype	Non-conjugated -20°C, pH7.4 PBS, 0.05% NaN3, 40% Glycerol Antigen affinity purification IgG



The image on the left is immunohistochemistry of paraffin-embedded Human thyroid cancer tissue using CSB-PA964355(INTS10 Antibody) at dilution 1/50, on the right is treated with fusion protein. (Original magnification: ×200)



The image on the left is immunohistochemistry of paraffin-embedded Human lung cancer tissue using CSB-PA964355(INTS10 Antibody) at dilution 1/50, on the right is treated with fusion protein. (Original magnification: ×200)