


🕜 Tel: +1-301-363-4651 🛛 🖂 Email: cusabio@cusabio.com 🛛 🥑 Website: www.cusabio.com 🍙

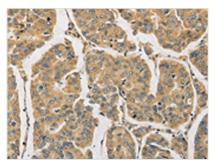
DDX19B Antibody

Product Code	CSB-PA972361
Storage	Upon receipt, store at -20°C or -80°C. Avoid repeated freeze.
Uniprot No.	Q9UMR2
Immunogen	Fusion protein of Human DDX19B
Raised In	Rabbit
Species Reactivity	Human
Tested Applications	ELISA,WB,IHC;ELISA:1:2000-1:5000,WB:1:500-1:2000,IHC:1:50-1:200
Form	Liquid
Conjugate	Non-conjugated
Storage Buffer	-20°C, pH7.4 PBS, 0.05% NaN3, 40% Glycerol
Purification Method	Antigen affinity purification
lsotype	IgG
Immunogen Species	Homo sapiens (Human)
Immunogen Species Target Names	Homo sapiens (Human) DDX19B

Image



The image on the left is immunohistochemistry of paraffin-embedded Human tonsil tissue using CSB-PA972361(DDX19B Antibody) at dilution 1/20, on the right is treated with fusion protein. (Original magnification: x200)



The image on the left is immunohistochemistry of paraffin-embedded Human breast cancer tissue using CSB-PA972361(DDX19B Antibody) at dilution 1/20, on the right is treated with fusion protein. (Original magnification: ×200)

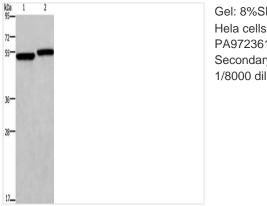
1



CUSABIO TECHNOLOGY LLC

🕜 Tel: +1-301-363-4651 🛛 🖂 Email: cusabio@cusabio.com 📀 Website: www.cusabio.com 🧉

Isabio.com



Gel: 8%SDS-PAGE, Lysate: 40 µg, Lane 1-2: Hela cells, 293T cells, Primary antibody: CSB-PA972361(DDX19B Antibody) at dilution 1/300, Secondary antibody: Goat anti rabbit IgG at 1/8000 dilution, Exposure time: 20 seconds