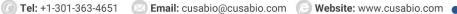


Image



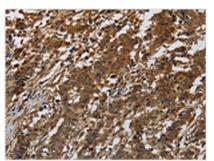




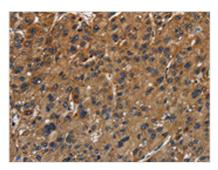


ITGB7 Antibody

Product Code	CSB-PA588701
Storage	Upon receipt, store at -20°C or -80°C. Avoid repeated freeze.
Uniprot No.	P26010
Immunogen	Synthetic peptide of Human ITGB7
Raised In	Rabbit
Species Reactivity	Human
Tested Applications	ELISA,IHC;ELISA:1:2000-1:10000,IHC:1:100-1:300
F	
Form	Liquid
Conjugate	Non-conjugated
Conjugate	Non-conjugated
Conjugate Storage Buffer	Non-conjugated -20°C, pH7.4 PBS, 0.05% NaN3, 40% Glycerol
Conjugate Storage Buffer Purification Method	Non-conjugated -20°C, pH7.4 PBS, 0.05% NaN3, 40% Glycerol Antigen affinity purification
Conjugate Storage Buffer Purification Method Isotype	Non-conjugated -20°C, pH7.4 PBS, 0.05% NaN3, 40% Glycerol Antigen affinity purification IgG



The image on the left is immunohistochemistry of paraffin-embedded Human liver cancer tissue using CSB-PA588701(ITGB7 Antibody) at dilution 1/40, on the right is treated with synthetic peptide. (Original magnification: ×200)



The image on the left is immunohistochemistry of paraffin-embedded Human gastric cancer tissue using CSB-PA588701(ITGB7 Antibody) at dilution 1/40, on the right is treated with synthetic peptide. (Original magnification: ×200)