

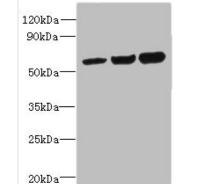
Image





OSBPL2 Antibody

| Product Code | CSB-PA884442LA01HU |
|----------------------------|---|
| Storage | Upon receipt, store at -20°C or -80°C. Avoid repeated freeze. |
| Uniprot No. | Q9H1P3 |
| Immunogen | Recombinant Human Oxysterol-binding protein-related protein 2 protein (251-480AA) |
| Raised In | Rabbit |
| Species Reactivity | Human, Mouse |
| Tested Applications | ELISA, WB, IHC; Recommended dilution: WB:1:500-1:2000, IHC:1:20-1:200 |
| Form | Liquid |
| Conjugate | Non-conjugated |
| Storage Buffer | Preservative: 0.03% Proclin 300 Constituents: 50% Glycerol, 0.01M PBS, PH 7.4 |
| Purification Method | Antigen Affinity Purified |
| Isotype | IgG |
| Clonality | Polyclonal |
| Alias | Oxysterol-binding protein-related protein 2 (ORP-2) (OSBP-related protein 2), OSBPL2, KIAA0772 ORP2 |
| Immunogen Species | Homo sapiens (Human) |
| Research Area | Cardiovascular |
| Target Names | OSBPL2 |
| _ | |



Western blot

All lanes: OSBPL2 antibody at 1µg/ml Lane 1: HepG2 whole cell lysate


Lane 2: Mouse heart tissue Lane 3: Hela whole cell lysate

Goat polyclonal to rabbit IgG at 1/10000 dilution

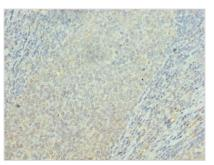
Predicted band size: 56, 54 kDa Observed band size: 56 kDa



CUSABIO TECHNOLOGY LLC







Immunohistochemistry of paraffin-embedded human tonsil tissue using CSB-PA884442LA01HU at dilution of 1:100