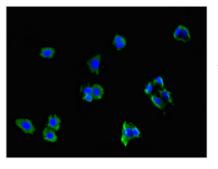


🕜 Tel: +1-301-363-4651 🛛 🖂 Email: cusabio@cusabio.com 📀 Website: www.cusabio.com 🌘

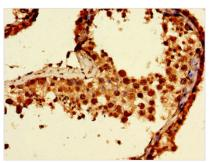
## NCMAP Antibody

Product Code	CSB-PA735965LA01HU
Storage	Upon receipt, store at -20°C or -80°C. Avoid repeated freeze.
Uniprot No.	Q5T1S8
Immunogen	Recombinant Human Noncompact myelin-associated protein (54-102AA)
Raised In	Rabbit
Species Reactivity	Human
<b>Tested Applications</b>	ELISA, IHC, IF; Recommended dilution: IHC:1:20-1:200, IF:1:50-1:200
Form	Liquid
Conjugate	Non-conjugated
Storage Buffer	Preservative: 0.03% Proclin 300 Constituents: 50% Glycerol, 0.01M PBS, PH 7.4
Purification Method	>95%, Protein G purified
Isotype	IgG
Clonality	Polyclonal
Alias	Noncompact myelin-associated protein (Myelin protein of 11 kDa) (MP11), NCMAP, C1orf130
Immunogen Species	Homo sapiens (Human)
Research Area	Others
Target Names	NCMAP
Imaga	

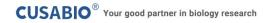
Image



Immunofluorescent analysis of HepG2 cells using CSB-PA735965LA01HU at dilution of 1:100 and Alexa Fluor 488-congugated AffiniPure Goat Anti-Rabbit IgG(H+L)



Immunohistochemistry of paraffin-embedded human testis tissue using CSB-PA735965LA01HU at dilution of 1:100



1