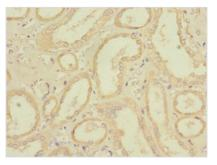


🕜 Tel: +1-301-363-4651 🛛 🖂 Email: cusabio@cusabio.com 📀 Website: www.cusabio.com 🌘

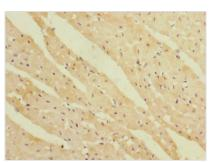
## **REEP3** Antibody

Product Code	CSB-PA754137LA01HU
Storage	Upon receipt, store at -20°C or -80°C. Avoid repeated freeze.
Uniprot No.	Q6NUK4
Immunogen	Recombinant Human Receptor expression-enhancing protein 3 protein (80-255AA)
Raised In	Rabbit
Species Reactivity	Human
Tested Applications	ELISA, IHC, IF; Recommended dilution: IHC:1:20-1:200, IF:1:50-1:200
Form	Liquid
Conjugate	Non-conjugated
Storage Buffer	Preservative: 0.03% Proclin 300 Constituents: 50% Glycerol, 0.01M PBS, PH 7.4
Purification Method	>95%, Protein G purified
Isotype	lgG
Clonality	Polyclonal
Alias	Receptor expression-enhancing protein 3, REEP3, C10orf74
Immunogen Species	Homo sapiens (Human)
Research Area	Others
Target Names	REEP3
Image	

Image



Immunohistochemistry of paraffin-embedded human kidney tissue using CSB-PA754137LA01HU at dilution of 1:100



Immunohistochemistry of paraffin-embedded human heart tissue using CSB-PA754137LA01HU at dilution of 1:100

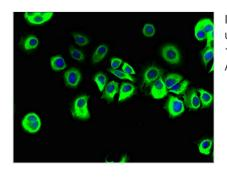
1



## **CUSABIO TECHNOLOGY LLC**

🕜 Tel: +1-301-363-4651 🛛 🖂 Email: cusabio@cusabio.com 🙆 Website: www.cusabio.com 🧉





Immunofluorescent analysis of MCF-7 cells using CSB-PA754137LA01HU at dilution of 1:100 and Alexa Fluor 488-congugated AffiniPure Goat Anti-Rabbit IgG(H+L)