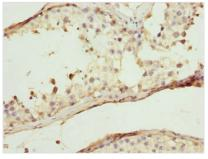


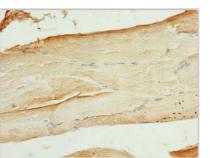
🕜 Tel: +1-301-363-4651 🛛 🖂 Email: cusabio@cusabio.com 📀 Website: www.cusabio.com 🌘

## WIPI2 Antibody

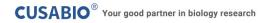
Product Code	CSB-PA896519ESR1HU
Storage	Upon receipt, store at -20°C or -80°C. Avoid repeated freeze.
Uniprot No.	Q9Y4P8
Immunogen	Recombinant Human WD repeat domain phosphoinositide-interacting protein 2 protein (205-454AA)
Raised In	Rabbit
Species Reactivity	Human
Tested Applications	ELISA, IHC; Recommended dilution: IHC:1:20-1:200
Form	Liquid
Conjugate	Non-conjugated
Storage Buffer	PBS with 0.02% sodium azide, 50% glycerol, pH7.3.
Purification Method	Antigen Affinity Purified
Isotype	IgG
Clonality	Polyclonal
Alias	WD repeat domain phosphoinositide-interacting protein 2 (WIPI-2) (WIPI49-like protein 2), WIPI2
Immunogen Species	Homo sapiens (Human)
Research Area	Others
Target Names	WIPI2
Image	Immunohistochemistry of paraffin-embedded



Immunohistochemistry of paraffin-embedded human testis tissue using CSB-PA896519ESR1HU at dilution of 1:100



Immunohistochemistry of paraffin-embedded human skeletal muscle tissue using CSB-PA896519ESR1HU at dilution of 1:100



1