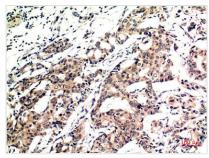


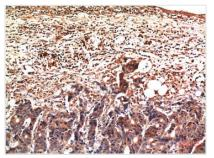


## **Ubiquitin Monoclonal Antibody**

<b>Product Code</b>	CSB-MA311872
Storage	Upon receipt, store at -20°C or -80°C. Avoid repeated freeze.
Research Use	Shipped at 4°C. Upon delivery aliquot and store at -20°C or -80°C. Avoid repeated freeze.
Uniprot No.	PAN
Immunogen	Synthetic Peptide of Ubiquitin
Raised In	Mouse
Species Reactivity	Human,Mouse,Rat
<b>Tested Applications</b>	ELISA,WB,IHC;Recommended dilution:WB:1:500-1:5000,IHC:1:50-1:500
Form	Liquid
Conjugate	Non-conjugated
Storage Buffer	Liquid in PBS containing 50% glycerol, 0.5% BSA and 0.02% sodium azide.
Purification Method	The antibody was affinity-purified from mouse ascites by affinity-chromatography using specific immunogen.
Product Type	Monoclonal Antibody
Immunogen Species	Homo sapiens (Human)
Image	Immunohistochomical analysis of paraffin



Immunohistochemical analysis of paraffinembedded Human Breast Carcinoma Tissue using Ubiquitin Mouse mAb diluted at 1:200.

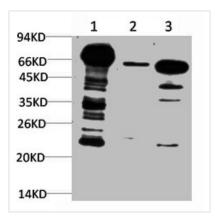


Immunohistochemical analysis of paraffinembedded Human Stomach Carcinoma Tissue using Ubiquitin Mouse mAb diluted at 1:200.



## **CUSABIO TECHNOLOGY LLC**





Western blot analysis of 1) Hela Cell Lysate, 2) 3T3 Cell Lysate, 3) Rat Brain Tissue Lysate using Ubiquitin Mouse mAb diluted at 1:1000.