

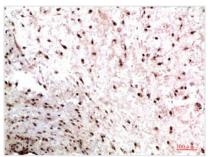




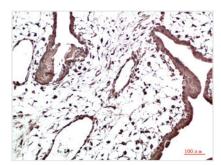


## **CBX3 Monoclonal Antibody**

<b>Product Code</b>	CSB-MA844145
Storage	Upon receipt, store at -20°C or -80°C. Avoid repeated freeze.
Research Use	Shipped at 4°C. Upon delivery aliquot and store at -20°C or -80°C. Avoid repeated freeze.
Uniprot No.	Q13185
Immunogen	Recombinant Protein of HP-1 $\gamma$
Raised In	Mouse
Species Reactivity	Human, Mouse, Rat
<b>Tested Applications</b>	ELISA,WB,IHC;Recommended dilution:WB:1:500-1:5000,IHC:1:50-1:500
Form	Liquid
Conjugate	Non-conjugated
Storage Buffer	PBS, pH 7.4, containing 0.02% sodium azide as Preservative and 50% Glycerol.
Purification Method	The antibody was affinity-purified from mouse ascites by affinity-chromatography using specific immunogen.
Alias	Chromobox protein homolog 3 (HECH) (Heterochromatin protein 1 homolog gamma) (HP1 gamma) (Modifier 2 protein)
Product Type	Monoclonal Antibody
Immunogen Species	Homo sapiens (Human)
Image	Immunohistachomical analysis of paraffin



Immunohistochemical analysis of paraffinembedded Human Colon Carcinoma Tissue using HP-1γ Mouse mAb diluted at 1:200

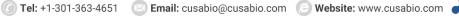


Immunohistochemical analysis of paraffinembedded Human Placenta Tissue using HP-1 $\gamma$ Mouse mAb diluted at 1:200



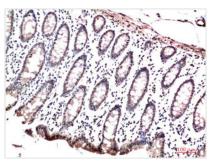
## **CUSABIO TECHNOLOGY LLC**












Immunohistochemical analysis of paraffinembedded Human Colon Carcinoma Tissue using HP-1γ Mouse mAb diluted at 1:200



Western blot analysis of 1) Hela Cell Lysate, 2)3T3 Cell Lysate, 3) PC12 Cell Lysate using HP-1 $\gamma$  Mouse mAb diluted at 1:1000.