



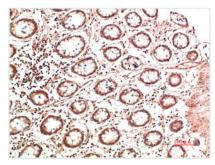




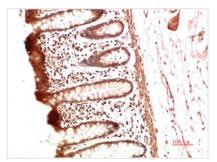


## COL2A1 Monoclonal Antibody

<b>Product Code</b>	CSB-MA397245
Storage	Upon receipt, store at -20°C or -80°C. Avoid repeated freeze.
Research Use	Shipped at 4°C. Upon delivery aliquot and store at -20°C or -80°C. Avoid repeated freeze.
Uniprot No.	P02458
Immunogen	Synthetic Peptide
Raised In	Mouse
Species Reactivity	Human,Mouse,Rat
<b>Tested Applications</b>	ELISA,IHC;Recommended dilution:IHC:1:50-1:200
Form	Liquid
Conjugate	Non-conjugated
Storage Buffer	PBS, pH 7.4, containing 0.02% sodium azide as Preservative and 50% Glycerol.
Purification Method	The antibody was affinity-purified from mouse ascites by affinity-chromatography using specific immunogen.
Alias	Collagen alpha-1(II) chain (Alpha-1 type II collagen) [Cleaved into: Collagen alpha-1(II) chain; Chondrocalcin]
Product Type	Monoclonal Antibody
Immunogen Species	Homo sapiens (Human)
Image	Immunohistochemical analysis of paraffin-



Immunohistochemical analysis of paraffinembedded Human Colon Carcinoma Tissue using Collagen II Mouse mAb diluted at 1:500



Immunohistochemical analysis of paraffinembedded Human Colon Carcinoma Tissue using Collagen II Mouse mAb diluted at 1:500

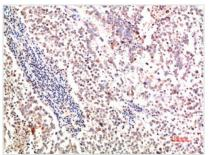


## **CUSABIO TECHNOLOGY LLC**









Immunohistochemical analysis of paraffinembedded Human Lung Carcinoma Tissue using Collagen II Mouse mAb diluted at 1:500