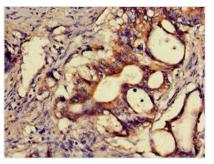


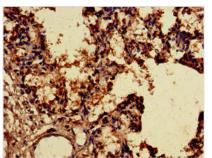
🕜 Tel: +1-301-363-4651 🛛 🗵 Email: cusabio@cusabio.com 📀 Website: www.cusabio.com 🍙

SNX15 Antibody

Product Code	CSB-PA882091LA01HU
Storage	Upon receipt, store at -20°C or -80°C. Avoid repeated freeze.
Uniprot No.	Q9NRS6
Immunogen	Recombinant Human Sorting nexin-15 protein (144-321AA)
Raised In	Rabbit
Species Reactivity	Human
Tested Applications	ELISA, IHC, IF; Recommended dilution: IHC:1:20-1:200, IF:1:50-1:200
Form	Liquid
Conjugate	Non-conjugated
Storage Buffer	Preservative: 0.03% Proclin 300 Constituents: 50% Glycerol, 0.01M PBS, pH 7.4
Purification Method	>95%, Protein G purified
lsotype	lgG
Clonality	Polyclonal
Alias	Sorting nexin-15, SNX15
Immunogen Species	Homo sapiens (Human)
Research Area	Signal Transduction
Target Names	SNX15
Image	Immunohistochemistry of paraffin-embedded



Immunohistochemistry of paraffin-embedded human colon cancer using CSB-PA882091LA01HU at dilution of 1:100



Immunohistochemistry of paraffin-embedded human lung tissue using CSB-PA882091LA01HU at dilution of 1:100

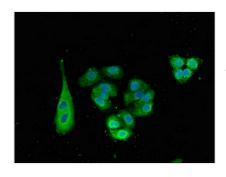
1



CUSABIO TECHNOLOGY LLC

🕜 Tel: +1-301-363-4651 🛛 🖂 Email: cusabio@cusabio.com 🙆 Website: www.cusabio.com 🧉





Immunofluorescent analysis of HepG2 cells using CSB-PA882091LA01HU at dilution of 1:100 and Alexa Fluor 488-congugated AffiniPure Goat Anti-Rabbit IgG(H+L)