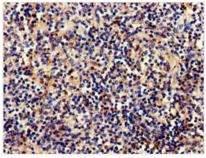


CUSABIO TECHNOLOGY LLC

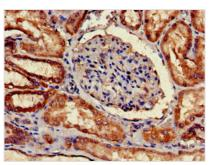
🕜 Tel: +1-301-363-4651 🛛 🗵 Email: cusabio@cusabio.com 📀 Website: www.cusabio.com 🍙

C1QA Antibody

Product Code	CSB-PA003637LA01HU
Storage	Upon receipt, store at -20°C or -80°C. Avoid repeated freeze.
Uniprot No.	P02745
Immunogen	Recombinant Human Complement C1q subcomponent subunit A protein (26-125AA)
Raised In	Rabbit
Species Reactivity	Human
Tested Applications	ELISA, IHC, IF; Recommended dilution: IHC:1:20-1:200, IF:1:50-1:200
Form	Liquid
Conjugate	Non-conjugated
Storage Buffer	Preservative: 0.03% Proclin 300 Constituents: 50% Glycerol, 0.01M PBS, pH 7.4
Purification Method	>95%, Protein G purified
Isotype	lgG
Clonality	Polyclonal
Alias	Complement C1q subcomponent subunit A, C1QA
Immunogen Species	Homo sapiens (Human)
Research Area	Immunology
Target Names	C1QA
Image	



Immunohistochemistry of paraffin-embedded human spleen tissue using CSB-PA003637LA01HU at dilution of 1:100



Immunohistochemistry of paraffin-embedded human kidney tissue using CSB-PA003637LA01HU at dilution of 1:100

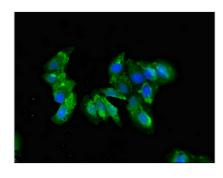




CUSABIO TECHNOLOGY LLC

🕜 Tel: +1-301-363-4651 🛛 🖂 Email: cusabio@cusabio.com 🙆 Website: www.cusabio.com 🧉





Immunofluorescent analysis of Hela cells using CSB-PA003637LA01HU at dilution of 1:100 and Alexa Fluor 488-congugated AffiniPure Goat Anti-Rabbit IgG(H+L)