

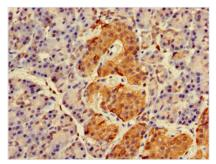




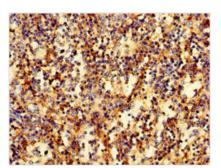


## RAB27A Antibody

| <b>Product Code</b>        | CSB-PA019177LA01HU   |
|----------------------------|--|
| Storage                    | Upon receipt, store at -20°C or -80°C. Avoid repeated freeze.                    |
| Uniprot No.                | P51159   |
| Immunogen                  | Recombinant Human Ras-related protein Rab-27A protein (2-221AA)                  |
| Raised In                  | Rabbit   |
| Species Reactivity         | Human  |
| <b>Tested Applications</b> | ELISA, IHC, IF; Recommended dilution: IHC:1:20-1:200, IF:1:50-1:200              |
| Form                       | Liquid   |
| Conjugate                  | Non-conjugated   |
| Storage Buffer             | Preservative: 0.03% Proclin 300<br>Constituents: 50% Glycerol, 0.01M PBS, pH 7.4 |
| Purification Method        | >95%, Protein G purified   |
| Isotype                    | IgG  |
| Clonality                  | Polyclonal   |
| Alias                      | Ras-related protein Rab-27A (Rab-27) (GTP-binding protein Ram), RAB27A, RAB27    |
| Immunogen Species          | Homo sapiens (Human)   |
| Research Area              | Signal Transduction  |
| Target Names               | RAB27A   |
| Image                      | Immunohistochemistry of paraffin-embedded  |



Immunohistochemistry of paraffin-embedded human pancreatic tissue using CSB-PA019177LA01HU at dilution of 1:100



Immunohistochemistry of paraffin-embedded human spleen tissue using CSB-PA019177LA01HU at dilution of 1:100



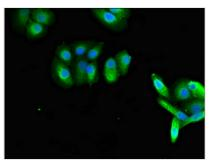
## **CUSABIO TECHNOLOGY LLC**











Immunofluorescent analysis of HepG2 cells using CSB-PA019177LA01HU at dilution of 1:100 and Alexa Fluor 488-congugated AffiniPure Goat Anti-Rabbit IgG(H+L)