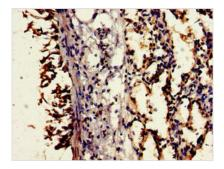




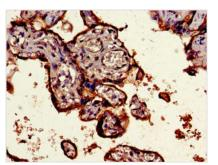


## CD55 Antibody

<b>Product Code</b>	CSB-PA004945LA01HU
Storage	Upon receipt, store at -20°C or -80°C. Avoid repeated freeze.
Uniprot No.	P08174
Immunogen	Recombinant Human Complement decay-accelerating factor protein (35-126AA)
Raised In	Rabbit
Species Reactivity	Human
<b>Tested Applications</b>	ELISA, IHC, IF; Recommended dilution: IHC:1:20-1:200, IF:1:50-1:200
Form	Liquid
Conjugate	Non-conjugated
Storage Buffer	Preservative: 0.03% Proclin 300 Constituents: 50% Glycerol, 0.01M PBS, pH 7.4
Purification Method	>95%, Protein G purified
Isotype	IgG
Clonality	Polyclonal
Alias	Complement decay-accelerating factor (CD antigen CD55), CD55, CR DAF
Immunogen Species	Homo sapiens (Human)
Research Area	Immunology
Target Names	CD55
Image	Immunohictochomictry of paraffin ambaddad



Immunohistochemistry of paraffin-embedded human lung tissue using CSB-PA004945LA01HU at dilution of 1:100



Immunohistochemistry of paraffin-embedded human placenta tissue using CSB-PA004945LA01HU at dilution of 1:100



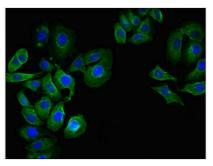
## **CUSABIO TECHNOLOGY LLC**











Immunofluorescent analysis of A549 cells using CSB-PA004945LA01HU at dilution of 1:100 and Alexa Fluor 488-congugated AffiniPure Goat Anti-Rabbit IgG(H+L)